EAGLE HALF-TON FIFTH WHEELS BY JAYCO EAGLE HALF-TON FIFTH WHEELS BY JAYCO




built for

The Built of Committee of Committ



MIDDLEBURY, IN



ALUMINUM RIMS

EXTERIOR KITCHENETTE

ELECTRIC AWNING







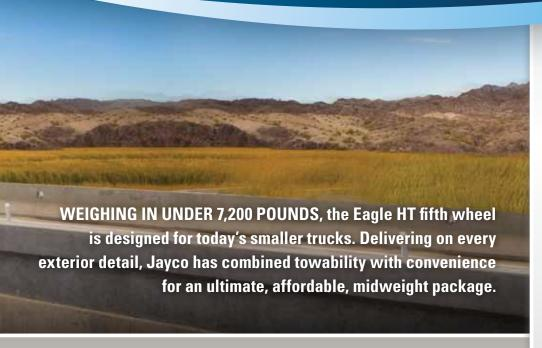


YOU WANT PEACE OF MIND

That's why we offer our exclusive 2-year Co-Pilot Warranty, the industry's best and most comprehensive warranty program.

the half-ton towable, MIDXXELGHT





BLACK TANK FLUSH



EXTERIOR SPEAKERS

Got what it takes TO TOW A FIFTH WHEEL?

Here are just a few of the nearly 100 half-ton trucks up to the challenge.

CHEVROLET SILVERADO

1500 Ext. Cab, Std. Bed, 2WD, 6.2L V-8

DODGE RAM

1500 Reg. Cab, Short Bed, 2WD, 4.7L V-8

FORD F-150

Reg. Cab, Short Bed, 2WD, 5.0L V-8

GMC SIERRA 1500

Ext. Cab. Std Bed. 2WD. 6.2L V-8

NISSAN TITAN

King Cab, Short Bed, 2WD, 5.6L V-8

TOYOTA TUNDRA

Reg. Cab, Long Bed, 2WD, 5.7L V-8


* Consult with your authorized automobile

WITH YOUR PURCHASE

Every Jayco RV undergoes rigorous quality control testing before it leaves the factory, so you can be confident your new Jayco will continue to provide the ultimate in reliability for years to come.



TO LEARN MORE ABOUT OUR QUALITY CONTROL TESTING, SCAN HERE WITH YOUR SMARTPHONE.















EFFICIENT KITCHEN

Pack the whole kitchen. In an Eagle HT, there's no shortage of usable space thanks to a select model pots and pans drawer, countertop extension and 6 cu. ft. Norcold refrigerator with magnet-friendly panels.



At Jayco, we've built a reputation for superior construction and quality craftsmanship. We pride ourselves on always using top-quality materials and innovative manufacturing techniques. That commitment has led to our latest construction advancement, the all-new exclusive Magnum Roof System, 50 percent stronger than other roofs in the industry, built to outlast everything but your memories.



OUR NEW ROOF FEATURES ...

- 1 4 1/2" crowned wood trusses: Uses 2"x 2" vertical studs to maximize load capacity, while oversized nail plates provide a tighter design
- 2 3/8" roof decking, screwed down at every seam: More durable than typical stapled construction, provides fully walkable roof
- 3 Residential attic-style insulation: Maintains interior temperatures while allowing for room to run wiring, reducing risky electrical shorts



WALL CONSTRUCTION

- 5 TuffShell vacuum-bonded sidewalls, slideouts, back wall
- 6 Smooth fiberglass exterior
- 7 Welded aluminum frames
- 8 Double-layer of front cap fiberglass insulation

FLOOR CONSTRUCTION

- 9 5/8" tongue-and-groove plywood on 2" x 3" wooden floor joists on 16" centers
- 10 Full-width outriggers
- 11 Bedroom floor Flexfoil and fiberglass insulation



CLIMATESHIELD

ULTIMATE WEATHER PROTECTION

12 Extend your camping season. Offering weather protection against extreme temperatures (as low as 0° F or as high as 100° F), the Climate Shield combines the industry's most-protected underbelly with the class's highest-BTU output furnace. The enclosed underbelly, tucked and foamed inside the I-beam rails, features blown heat for the ultimate four-season camping experience.

The Climate Shield features the following R-values.

VALUE UNIT AREA TYPE OF INSULATION All vertical walls Block foam Double R-7 insulation Double R-7 insulation + R-14 foil Double R-7 insulation + R-14 foil Main floor Slide floor Bedroom floor R-7 insulation + R-14 foil

* Eagle HT was tested in 0°F and 100°F weather over an extended period of time in a controlled environment and all functions of the coach were fully operational. Testing cannot account for natural elements, such as wind or moisture. In actual use, unit may not perform as well. In addition, outside components are subject to freezing and require steps to properly insulate. Jayco's warranty does not cover damage caused by freezing.





FLOORPLANS OPTIONS



EAGLE HT FIFTH WHEEL | 23.5RBS

Ext. Length: 25' 10" Ext. Height: 143" Unloaded Wt. (lbs.): 5,975 Sleeps: 4-6



EAGLE HT FIFTH WHEEL | 26.5RLS

Ext. Length: 29' 10" Ext. Height: 147" Unloaded Wt. (lbs.): 6,845 Sleeps: 5







EAGLE HT FIFTH WHEEL | 26.5RKS

Ext. Length: 30' Ext. Height: 145" Unloaded Wt. (lbs.): 6,920 Sleeps: 6



EAGLE HT FIFTH WHEEL | 27.5BHS

Ext. Length: 31' 8" Ext. Height: 145" Unloaded Wt. (lbs.): 7,135 Sleeps: 8

SPECIFICATIONS					GRUSS						
01 2011 107 (110140				UNLOADED			VEHICLE CARGO	FRESH WATER			
			EXT.	INT.	VEHICLE	DRY HITCH	WEIGHT	CARRYING	CAPACITY (GAL.)	GRAY	TOILET/BLACK
	EXT.	EXT.	HEIGHT	HEIGHT	WEIGHT	WEIGHT	RATING	CAPACITY	(WITH WATER	WASTEWATER	WASTEWATER
FLOORPLAN	LENGTH	WIDTH	(WITH A/C)	(BEDROOM)	(LBS.)	(LBS.)	(LBS.)	(LBS.)	HEATER)	CAPACITY (GAL.)	CAPACITY (GAL.)
23.5RBS	25' 10"	96"	143"	74"	5,975	1,160	9,950	3975	48	65	32.5
26.5RKS	30'	96"	145"	78"	6,920	1,320	9,950	3,030	48	65	32.5
26.5RKS 26.5RLS	30' 29' 10"	96" 96"	145" 147"	78" 78"	6,920 6,845	1,320 1,285	9,950 9,950	3,030 3,105	48 48	65 65	32.5 32.5

The weights of certain options and/or option packages are not included in the UVW listed above.

STANDARDS AND OPTIONS

STANDARD EXTERIOR EQUIPMENT

Unique, slate grey exterior TuffShell vacuum-bonded laminated sidewalls, slideout walls and rear wall I-Class cambered structural I-beam frame

Fully enclosed and heated underbelly Magnum truss roof system

Glacier Package (see package details)

Radial tires

Aluminum wheels E-Z Lube axles

Nev-R-Adjust brakes

Completely enclosed and protected slideout mechanisms

30" x 72" main entrance door

Oversized entry step with safety light Extendable grab handle at main entry

Exterior-marine grade speakers (2)

Large pass-through basement storage (n/a 23.5RBS)

Large patio scare light

G20 dark-tinted safety glass windows

Black tank flush

Outside shower

Hidden kitchenette compartment

for outdoor cooking

Cable/satellite prep Digital TV antenna

30-amp power service Battery disconnect switch

3,000-lb. integrated rear hitch receiver

(23.5RBS)

Stabilizer jacks (2)

STANDARD INTERIOR EQUIPMENT

Concord Cherry, Victorian-style cabinetry Lumbercore screwed cabinet construction

Oversized pots and pans drawers (n/a 23.5RBS)

Full-height kitchen cabinetry

Large, split kitchen sink

High-rise mixing faucet

Kitchen countertop extension (n/a 23.5RBS)

Ball bearing drawer guides, steel,

50-lb. capacity, full extension

6 cu. ft. refrigerator with magnet-friendly front panels

18 gal./hr. quick recovery gas/electric

DSI water heater (6 gal.) Command center for switches

with 12V cell phone charger

Pleated night shades 26" LED HDTV

Private bath

Glass shower enclosure (n/a 23.5RBS)

60" x 80" deluxe master bedroom mattress

300-lb. rated bunk bed capacity

(select models)

CUSTOMER VALUE PACKAGE (MANDATORY)

Electric patio awning

Dual 30-lb. propane gas bottles with auto regulator

13,500-BTU A/C with Chillgrille feature and closeable, directional A/C vents

Water heater bypass

Microwave oven

Kitchen sink cutting board covers (2)

Multi Media Premium Sound System with AM/FM, CD/DVD and MP3 input jack

Bath skylight

Tile look tub/shower surround

Quilted bedspread

Dual shirt closets in main bedroom

OPTIONS

Satellite kit: Dish, tripod, 20' cable and handheld satellite locator

Reese Revolution pin box (allows for 90-degree turn on 6' bed)

MOR/ryde pin box

Electric rear stabilizer jacks

Spare tire

Bolt-on rear hitch

Rear bumper-mount grill

Thermal-pane tinted safety-glass windows 15,000-BTU A/C

Free-standing table and 4 chairs (n/a 23.5RBS)

Linoleum in living area (standard 23.5RBS) Recliner rocker in lieu of swivel rocker (26.5RKS and 26.5RLS)


Air mattress hide-a-bed sofa



FOR A COMPLETE LIST OF STANDARDS AND OPTIONS, SCAN HERE WITH YOUR SMARTPHONE OR VISIT JAYCO.COM.

INTERIOR DÉCOR CHOICES

AMBER



BROWNSTONE



COCOA





Lloyd Bontrager created an innovative, easy-to-use lifter system that led to a better fold-down camper. Loaded with more conveniences, he believed his camper would bring families closer together.

Since then, the Jayco family has grown. From our factory to our front office, from our salespeople to our suppliers, our family bond is four decades strong with the support of more than 300 Jayco dealers.

Together, we're helping make new family stories. YOUR FAMILY STORY.

welcome to the Jayco family



Establishing a solid relationship with your local Jayco dealer is a key component in the enjoyment of your new Jayco. By purchasing from a local dealer, you will have a convenient location for sales, parts and service support. We hope you enjoy working with them as much as we do.



Travel worry-free with Jayco's Customer First Roadside Assistance program, yours at no cost during your first year of ownership. This program is offered through Coach-Net, the largest RV emergency road service in the country, and gives you immediate access to dependable roadside assistance and support services with a simple phone call.



Jayco proudly sponsors Tread Lightly!, a nonprofit organization whose mission is to empower generations to enjoy the outdoors responsibly through education and

Unloaded Vehicle Weight (UVW): Sometimes referred to as "Dry Weight," cargo, fresh water, propane, options or dealer-installed accessories.

Gross Vehicle Weight Rating (GVWR): GVWR means the maximum permissible weight of the trailer, including the UVW plus passengers, personal items, all cargo, fluids, options, and dealer-installed accessories. The GVWR is equal to or greater than the sum of the UVW and the CCC.



From RV insurance to extended warranties, JayPlus has it covered. Ask your Jayco dealer about our exclusive JayPlus

Cargo Carrying Capacity (CCC): CCC means the maximum weight of all passengers, personal items, food, fresh water, propane, tools, other cargo and dealer-installed accessories that can be carried by the trailer. CCC is equal to or less than GVWR minus UVW. The addition of options will decrease the CCC.

Hitch Weight (HW): The hitch weight, as used in product literature and other promotional materials, does not include cargo, fresh water, propane gas, opeither add to or subtract from the stated hitch weight.



As a Jayco owner, you can be part of the Jayco Jafari International Travel Club. Ask your dealer about the Jafari "flight" in your area, write Jayco or visit our website.

weights and rating of your tow vehicle and consult a competent advisor for questions or advice. Whether you are new to RVing or a veteran, get a feel for the performance of your tow vehicle before heading out on the roadways. When you tow an RV, you must drive differently than when you drive a single vehicle.

Jayco, Inc., P.O. Box 460, Middlebury, IN 46540, www.jayco.com @ www.

See dealer for further information and prices. All information in this brochure is the latest available at the time of publication approval. Jayco reserves the right to make changes and to discontinue models without notice or obligation. Photos in this brochure may show optional equipment and props for photography purposes. RVs built for sale in Canada may differ to conform to Canadian codes. ©2012 Jayco, Inc. 13-EGHT-PL 1212-20K Printed in U.S.A